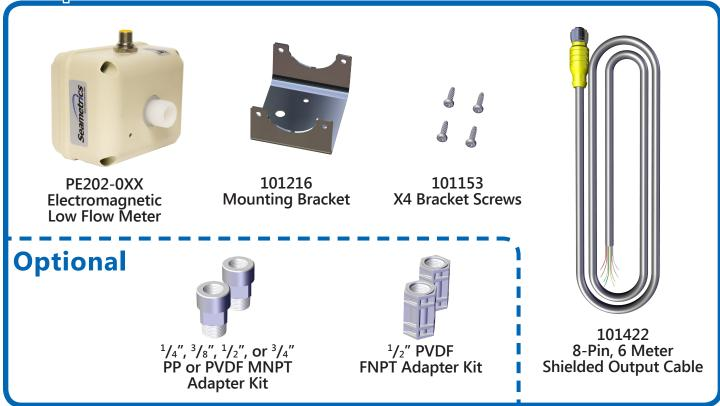



PE202 Low Flow Magmeter Quick Start Guide

Components



Positioning



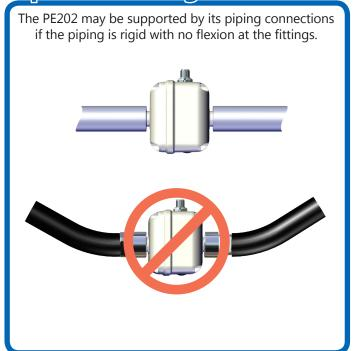
Mounting Plate

It is highly recommended to use the mounting bracket provided. The mounting bracket uses two #8 screws (not included) on a 1.5 inch bolt pattern.




PE202 Low Flow Magmeter Quick Start Guide


Pipe Mounting



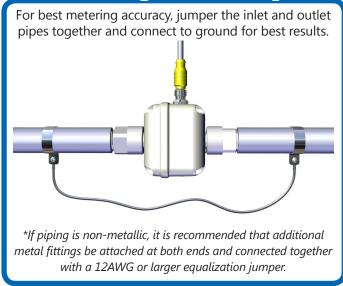
Adapter Kit (Optional)



Cable Connection



*Grounding Metal Pipe



To complete your installation, please see 'CONNECTIONS' in your PE202 instruction manual for power supply connection information.

For the most recent PE202 instruction manual please visit; seametrics.com/downloads.